

Mid-Infrared (MIR) Light-Emitting Diode Series with glass cover

Lms27LED-CG

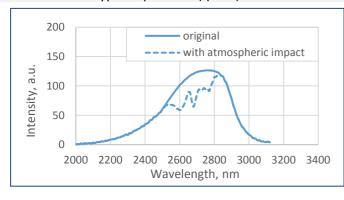
| Device parameters | Symbol | Value | Units |
|--|------------------|-------|-------|
| Operating/storage temperature | T _{opr} | 0+50 | °C |
| Soldering temperature (time < 3 seconds, 3 mm from case) | T_{sol} | +180 | °C |



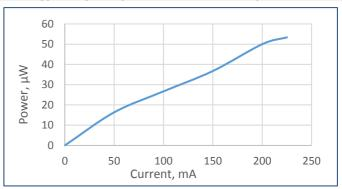
All parameters are for LED operation at 25°C unless otherwise stated.

| LED parameters | Conditions | Symbol | Value | Units |
|--|----------------------------------|------------------------|--------------------|-------|
| Peak emission wavelength ¹ | qCW mode ³ I = 150 mA | λ_{p} | 2.70 - 2.79 | μm |
| FWHM of the emission band ¹ | qCW $mode^3 I = 150 mA$ | FWHM | 300 - 500 | nm |
| Average optical power (minimal / typical) ¹ | qCW mode ³ I = 200 mA | P_{qcw} | min 50 / typ 150 | μW |
| Peak optical power (minimal / typical) ² | Pulse mode ⁴ I = 1 A | P_{pul} | min 370 / typ 1000 | μW |
| Maximum operating current | qCW mode ³ | I _{max qcw} | 200 | mA |
| | Pulse mode ⁴ | I _{max pulse} | 1 | Α |
| Forward voltage ¹ | qCW mode ³ I = 200 mA | V | 0.2 - 1.0 | V |

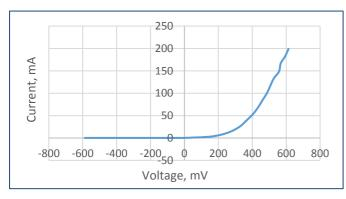
Typical spectrum (qCW³)



Typical optical power characteristic (qCW³)



Typical current-voltage characteristic (qCW³)



¹ Parameter tested for each device.

² Parameter tested for representative sampling.

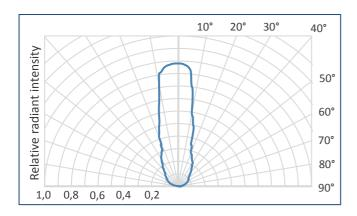
³ qCW mode: repetition rate: 0.5 KHz, pulse duration: 1 ms, duty cycle: 50%.

 $^{^4}$ Pulse mode: repetition rate: 0.5 KHz, pulse duration: 20 μ s, duty cycle: 1%.

| Packages | Model |
|------------------------|-------------|
| TO-18 with glass cover | Lms27LED-CG |

Radiant characteristic (far-field pattern)

TO-18 package with glass cover



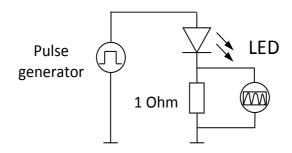
Related products:

- Photodiodes Lms36PD series detectors of mid-infrared radiation;
- LED drivers (D-41i, D-51i, minidrivers mD-1c, mD-1p) provide LED power supply in pulse modes.



Mid-Infrared (MIR) Light-Emitting Diode Series with glass cover

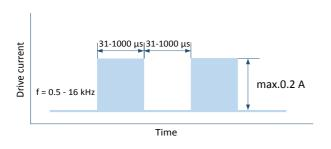
To drive the LED we recommend the following basic circuit connection:

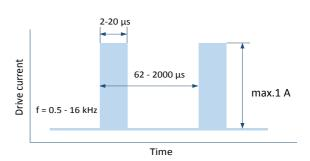


We recommend using **Quasi Continuous Wave (qCW) mode** with a duty cycle 50% or 25% to obtain maximum average optical power and short **Pulse modes** to obtain maximum peak power. Hard CW (continus wave) mode is NOT recommended.

Quasi Continuous Wave (qCW) mode

Pulse mode





IMPORTANT CAUTIONS:

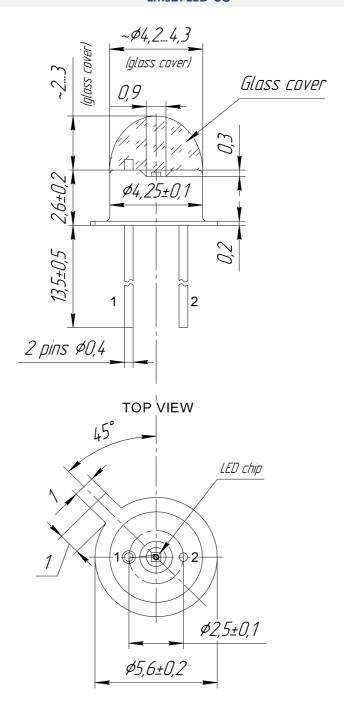
- please check your connection circuit before turning on the LED;
- please mind the LED polarity: anode is marked with a RED dot; REVERSE voltage applying is FORBIDDEN;
- please do not connect the LED to the multimeter;
- please control the CURRENT applied to the LED in order NOT to EXCEED the maximum allowable values;
- please do not touch glass covering and do not apply any force to it;
- please observe the operating and storage temperature, exceeding the allowable range may cause irreparable damage of glass covering.



Mid-Infrared (MIR) Light-Emitting Diode Series with glass cover

Technical Drawing

Lms27LED-CG



NOTE: LED anode is marked with a RED dot.
All dimensions are pointed in mm.